


### **Technical Data Sheet**

### **Top View LEDs**

### 67-21B/R6C-AU2W1B/ET

#### **Features**

- PLCC-2 package.
- High flux output.
- High current capability.
- White package.
- Optical indicator.
- Colorless clear window.
- Ideal for backlight and light pipe application.
- Inter reflector.
- Suitable for automatic placement equipment.
- Suitable for reflow and wave solder processes.
- Available on tape and reel (12mm Tape).
- Pb-free.
- The product itself will remain within RoHS compliant version.



### **Descriptions**

The 67-21B series is available in soft orange, red and yellow. Due to the package design, the LED has wide viewing angle and optimized light coupling by inter reflector.

This feature makes the 67-21B series LED ideal for light pipe application. The low current requirement makes this device ideal for portable equipment or any other application where power is at a premium.

### **Applications**

- Indicator and backlight for audio and video equipment.
- Indicator and backlight in office and family equipment.
- Flat backlight for LCD's, switches and symbols.
- Light pipe application.
- General use.

#### **Device Selection Guide**

	Chip	
Material	Emitted Color	Lens Color
AlGaInP	Brilliant Red	Water Clear

Everlight Electronics Co., Ltd. http://www.everlight.com Rev. 1 Page: 1 of 10

Device No.: Prepared date:04-Nov-2005 Prepared by: Rita Shen

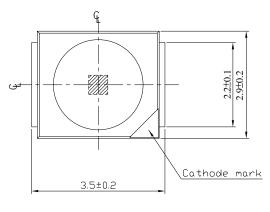


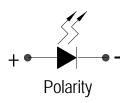
### **Technical Data Sheet**

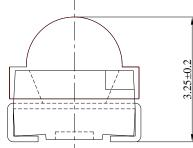
## **Top View LEDs**

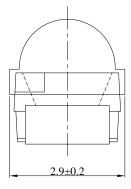
# 67-21B/R6C-AU2W1B/ET

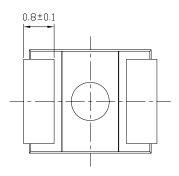
### **Package Dimensions**



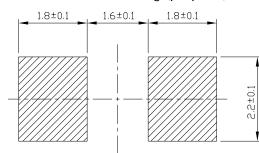








## For reflow soldering (propose)



**Notes:** 1.All dimensions are in millimeters

2. Tolerances Unless Dimension =  $\pm 0.1$ mm

Everlight Electronics Co., Ltd.

http://www.everlight.com

Rev. 1

Page: 2 of 10

Device No.:

Prepared date:04-Nov-2005

Prepared by: Rita Shen



# **Technical Data Sheet Top View LEDs**

### 67-21B/R6C-AU2W1B/ET

### **Absolute Maximum Ratings (Ta=25°C)**

Parameter	Symbol	Rating	Unit
Reverse Voltage	$V_R$	5	V
Forward Current	$I_{\mathrm{F}}$	25	mA
Peak Forward Current(Duty 1/10 @ 1KHz)	$I_{FP}$	60	mA
Power Dissipation	Pd	60	mW
Electrostatic Discharge (HBM)	ESD	2000	V
Operating Temperature	Topr	-40 ~ +85	$^{\circ}$
Storage Temperature	Tstg	-40~ +100	$^{\circ}$
Soldering Temperature	Tsol	Reflow Soldering : 260 Hand Soldering : 350	

### **Electronic Optical Characteristics (Ta=25°C):**

Parameter	Symbol	Min.	Тур.	Max.	Unit	Condition
Luminous Intensity	$I_V$	565		1420	mcd	IF=20mA
Viewing Angle	2 \theta 1/2		60		deg	IF=20mA
Peak Wavelength	λр		632		nm	IF=20mA
Dominant Wavelength	λd	617.5		633.5	nm	IF=20mA
Spectrum Radiation Bandwidth	Δλ		20		nm	IF=20mA
Forward Voltage	$V_{\mathrm{F}}$	1.75	2.0	2.35	V	IF=20mA
Reverse Current	$I_R$			10	$\mu$ A	V <sub>R</sub> =5V

#### **Notes:**

- 1. Tolerance of Luminous Intensity ±11%
- 2. Tolerance of Dominant Wavelength ±1nm
- 3. Tolerance of Forward Voltage  $\pm 0.1 V$

Everlight Electronics Co., Ltd. http://www.everlight.com Rev. 1 Page: 3 of 10

Device No.: Prepared date:04-Nov-2005 Prepared by: Rita Shen



### **Technical Data Sheet**

## **Top View LEDs**

### 67-21B/R6C-AU2W1B/ET

**Bin Range Of Luminous Intensity** 

Bin	Min	Max	Unit	Condition	
U2	565	715			
V1	715	900	1	I 20 . A	
V2	900	1120	mcd	I <sub>F</sub> =20mA	
W1	1120	1420			

**Bin Range of Dominant Wavelength** 

Group	Bin Code	Min.	Max.	Unit	Condition
A	E4	617.5	621.5		I <sub>F</sub> =20mA
	E5	621.5	625.5		
	E6	625.5	629.5	nm	
	E7	629.5	633.5		

**Bin Range Of Forward Voltage** 

Group	Bin	Min	Max	Unit	Condition
	0	1.75	1.95		
В	1	1.95	2.15	V	I <sub>F</sub> =20mA
	2	2.15	2.35		

#### **Notes:**

- 1. Tolerance of Luminous Intensity ±11%
- 2. Tolerance of Dominant Wavelength ±1nm
- 3. Tolerance of Forward Voltage  $\pm 0.1V$

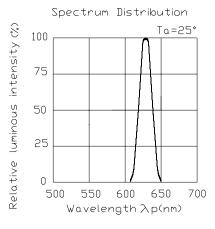
Rev. 1

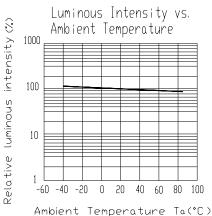


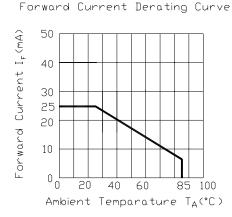
# **Technical Data Sheet Top View LEDs**

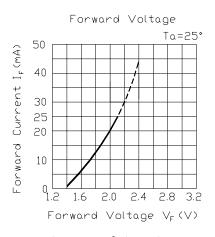
### 67-21B/R6C-AU2W1B/ET

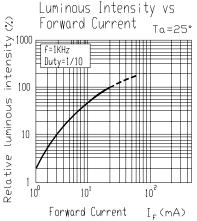
### **Typical Electro-Optical Characteristics Curves**

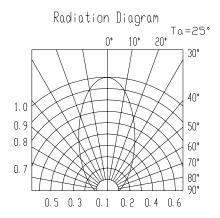












Page: 5 of 10

Rev. 1



# **Technical Data Sheet Top View LEDs**

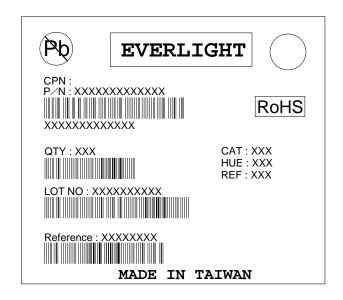
### 67-21B/R6C-AU2W1B/ET

### **Label Explanation**

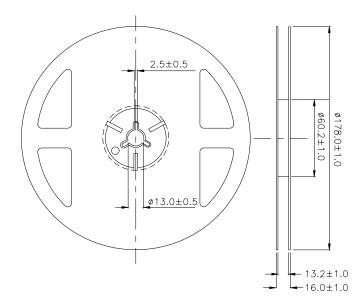
CAT: Luminous Intensity Rank

HUE: Dom. Wavelength Rank

REF: Forward Voltage Rank



#### **Reel Dimensions**



**Note:** The tolerances unless mentioned is  $\pm 0.1$ mm, Unit = mm

Everlight Electronics Co., Ltd.

http://www.everlight.com

Prepared by: Rita Shen

Page: 6 of 10

Rev. 1

Device No.:

Prepared date:04-Nov-2005

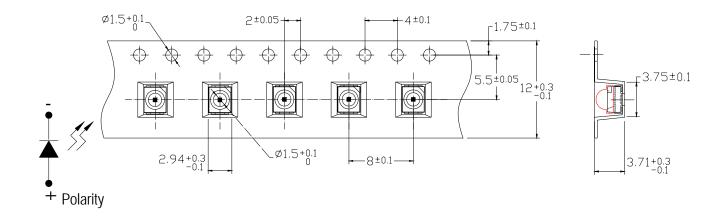


### **Technical Data Sheet**

## **Top View LEDs**

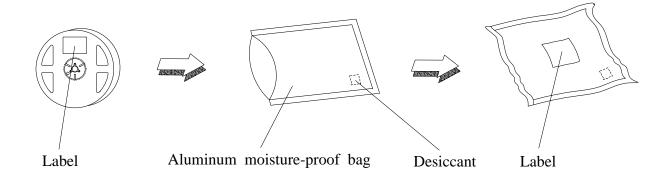
### 67-21B/R6C-AU2W1B/ET

Carrier Tape Dimensions: Loaded Quantity 800PCS per reel.



**Note:** The tolerances unless mentioned is  $\pm 0.1$ mm Unit = mm

### **Moisture Resistant Packaging**



http://www.everlight.com

Everlight Electronics Co., Ltd.

Device No.: Prepared date:04-Nov-2005

Rev. 1

Page: 7 of 10

Prepared by: Rita Shen



# **Technical Data Sheet Top View LEDs**

### 67-21B/R6C-AU2W1B/ET

### **Reliability Test Items and Conditions**

The reliability of products shall be satisfied with items listed below.

Confidence level: 90%

LTPD: 10%

No.	Items	Test Condition	Test Hours/Cycles	Sample Size	Ac/Re
1	Reflow Soldering	Temp. : 260°C±5°C Min. 5sec.	6 Min.	22 PCS.	0/1
2	Temperature Cycle	$H: +100^{\circ}\mathbb{C}$ 15min $\int$ 5 min $L: -40^{\circ}\mathbb{C}$ 15min	300 Cycles	22 PCS.	0/1
3	Thermal Shock	$H: +100^{\circ}\mathbb{C}$ 5min $\int 10 \sec$ $L: -10^{\circ}\mathbb{C}$ 5min	300 Cycles	22 PCS.	0/1
4	High Temperature Storage	Temp. : 100°C	1000 Hrs.	22 PCS.	0/1
5	Low Temperature Storage	Temp. : -40°C	1000 Hrs.	22 PCS.	0/1
6	DC Operating Life	$I_F = 20 \text{ mA}$	1000 Hrs.	22 PCS.	0/1
7	High Temperature / High Humidity	85°C / 85%RH	1000 Hrs.	22 PCS.	0/1

Everlight Electronics Co., Ltd.

http://www.everlight.com

Device No.: Prepared date:04-Nov-2005

Rev. 1 Page: 8 of 10

Prepared by: Rita Shen



### **Technical Data Sheet**

### **Top View LEDs**

### 67-21B/R6C-AU2W1B/ET

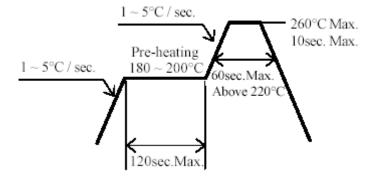
#### **Precautions for Use**

1. Over-current-proof

Customer must apply resistors for protection, otherwise slight voltage shift will cause big current change (Burn out will happen).

- 2. Storage
  - 2.1 Do not open moisture proof bag before the products are ready to use.
  - 2.2 Before opening the package: The LEDs should be kept at  $30^{\circ}$ C or less and 90%RH or less.
  - 2.3 After opening the package: The LED's floor life is 1 year under 30 deg C or less and 60% RH or less. If unused LEDs remain, it should be stored in moisture proof packages.
  - 2.4 If the moisture absorbent material (silica gel) has faded away or the LEDs have exceeded the storage time, baking treatment should be performed using the following conditions.

    Baking treatment: 60±5°C for 24 hours.
  - 3. Soldering Condition
- 3.1 Pb-free solder temperature profile



- 3.2 Reflow soldering should not be done more than two times.
- 3.3 When soldering, do not put stress on the LEDs during heating.
- 3.4 After soldering, do not warp the circuit board.

Everlight Electronics Co., Ltd.

Device No.:

http://www.everlight.com

Prepared by: Rita Shen

Page: 9 of 10

Rev. 1

Prepared date:04-Nov-2005



## **Technical Data Sheet**

### **Top View LEDs**

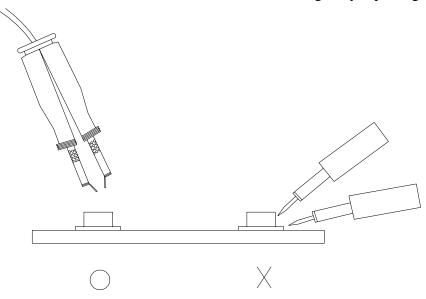
### 67-21B/R6C-AU2W1B/ET

#### 4. Soldering Iron

Each terminal is to go to the tip of soldering iron temperature less than 350°C for 3 seconds within once in less than the soldering iron capacity 25W. Leave two seconds and more intervals, and do soldering of each terminal. Be careful because the damage of the product is often started at the time of the hand solder.

#### 5. Repairing

Repair should not be done after the LEDs have been soldered. When repairing is unavoidable, a double-head soldering iron should be used (as below figure). It should be confirmed beforehand whether the characteristics of the LEDs will or will not be damaged by repairing.



EVERLIGHT ELECTRONICS CO., LTD.

Office: No 25, Lane 76, Sec 3, Chung Yang Rd, Tucheng, Taipei 236, Taiwan, R.O.C Tel: 886-2-2267-2000, 2267-9936

Fax: 886-2267-6244, 2267-6189, 2267-6306

http://www.everlight.com

Everlight Electronics Co., Ltd. http://www.everlight.com Rev. 1 Page: 10 of 10

Device No.: Prepared date:04-Nov-2005 Prepared by: Rita Shen