

Technical Data Sheet Top Silicon PIN Photodiode

Features

- Fast response time
- High photo sensitivity
- Small junction capacitance
- Pb free
- The product itself will remain within RoHS compliant version.



PD93-21C

Descriptions

PD93-21C is a PIN photodiode in miniature SMD package which is molded in a water clear with flat top view lens. The device is spectrally matched to infrared emitting diode.

Applications

- High speed photo detector
- Machine
- Infrared applied system

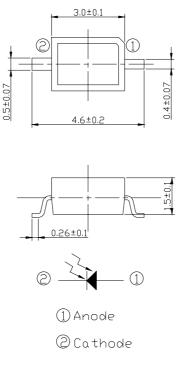
Device Selection Guide

LED Part No.	Chip	Lens Color	
	Material		
PD	Silicon	Water clear	

http://www.everlight.com Prepared date : 07-20-2005 Rev 2Page: 1 of 9Prepared by : Jaine Tsai



Package Dimensions



Notes: 1.All dimensions are in millimeters

2.Tolerances unless dimensions ± 0.1 mm

Absolute Maximum Ratings (Ta=25°C)

Parameter	Symbol	Rating	Units
Reverse Voltage	V _R	32	V
Operating Temperature	T _{opr}	-25 ~ +85	°C
Storage Temperature	T _{stg}	-40 ~ +85	°C
Soldering Temperature	T _{sol}	260	°C
Power Dissipation at(or below)	Pc	150	mW
25°C Free Air Temperature			

Notes: *1:Soldering time \leq 5 seconds.

http:\\www.everlight.com Prepared date : 07-20-2005



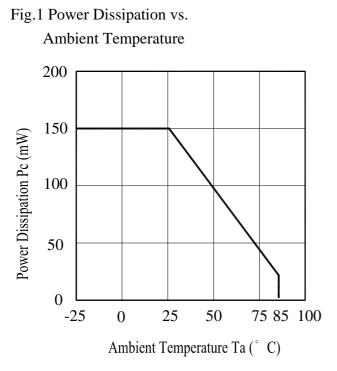
Electro-Optical Characteristics (Ta=25°C)

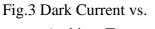
Parameter	Symbol	Condition	Min	Тур	Max	Unit
Rang Of Spectral Bandwidth	λ 0.5		400		1100	nm
Wavelength Of Peak Sensitivity	λp			940		nm
Open-Circuit Voltage	V _{OC}	$Ee=5mW/cm^{2}$ $\lambda p=940nm$		0.42		V
Short- Circuit Current	I _{SC}	$\frac{\text{Ee}=1\text{mW/cm}^2}{\lambda \text{ p}=875\text{nm}}$		1.2		μ A
Reverse Light Current	IL	$Ee=1mW/cm^{2}$ $\lambda p=870nm$ $V_{R}=5V$		1.2		μA
Reverse Dark Current	I _D	Ee=0mW/cm ² V _R =10V			10	nA
Reverse Breakdown Voltage	B _{VR}	$Ee=0mW/cm^{2}$ $I_{R}=100 \ \mu A$	32	170		v
Total Capacitance	Ct	$\begin{array}{c} \text{Ee=0mW/cm}^2\\ \text{V}_{\text{R}}=5\text{V}\\ \text{f=1MHz} \end{array}$		5		pF
Rise Time	t _r	V _R =10V		6		
Fall Time	t _f	$R_L=1000 \Omega$		6		nS

http://www.everlight.com Prepared date : 07-20-2005

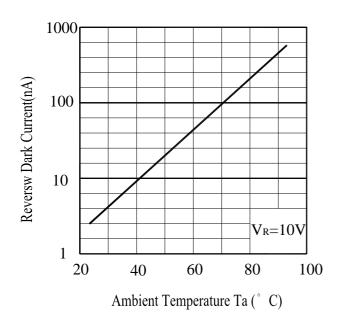


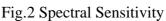
Typical Electro-Optical Characteristics Curves

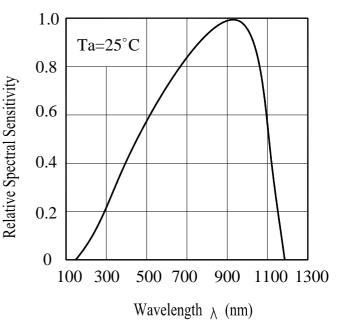


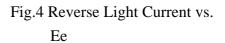


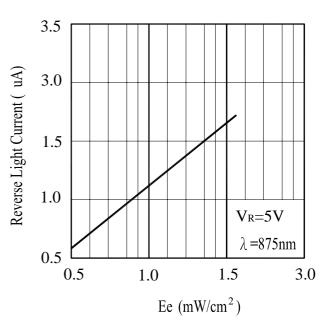
Ambient Temperature











Everlight Electronics Co., Ltd. Device No : DPD-093-069 http://www.everlight.com Prepared date : 07-20-2005 Rev 2Page: 4 of 9Prepared by : Jaine Tsai

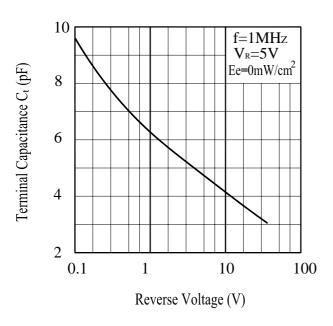


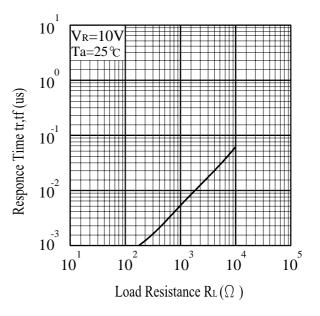
Typical Electro-Optical Characteristics Curves

Fig.5 Terminal Capacitance vs.

Reverse Voltage

Fig.6 Response Time vs. Load Resistance





Everlight Electronics Co., Ltd. Device No : DPD-093-069 http://www.everlight.com Prepared date : 07-20-2005 Rev 2Page: 5 of 9Prepared by : Jaine Tsai

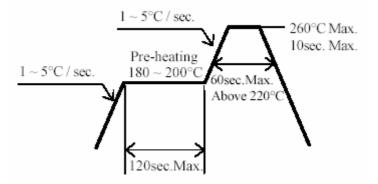


Precautions For Use

1. Over-current-proof

Customer must apply resistors for protection, otherwise slight voltage shift will cause big current change (Burn out will happen).

- 2. Storage
 - 2.1 Do not open moisture proof bag before the products are ready to use.
- 2.2 Before opening the package, the LEDs should be kept at 30° C or less and 90% RH or less.
- 2.3 The LEDs should be used within a year.
- 2.4 After opening the package, the LEDs should be kept at 30° C or less and 70%RH or less.
- 2.5 The LEDs should be used within 168 hours (7 days) after opening the package.
- 2.6 If the moisture absorbent material (silica gel) has faded away or the LEDs have exceeded the storage time, baking treatment should be performed using the following conditions.Baking treatment : 60±5°C for 24 hours.
- 3. Soldering Condition
- 3.1 Pb-free solder temperature profile



- 3.2 Reflow soldering should not be done more than two times.
- 3.3 When soldering, do not put stress on the LEDs during heating.
- 3.4 After soldering, do not warp the circuit board.

http://www.everlight.com Prepared date : 07-20-2005



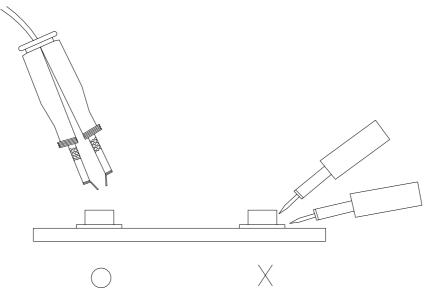
4.Soldering Iron

PD93-21C

Each terminal is to go to the tip of soldering iron temperature less than 280° C for 3 seconds within once in less than the soldering iron capacity 25W. Leave two seconds and more intervals, and do soldering of each terminal. Be careful because the damage of the product is often started at the time of the hand solder.

5.Repairing

Repair should not be done after the LEDs have been soldered. When repairing is unavoidable, a double-head soldering iron should be used (as below figure). It should be confirmed beforehand whether the characteristics of the LEDs will or will not be damaged by repairing.





Reliability Test Item And Condition

The reliability of products shall be satisfied with items listed below. Confidence level : 90%

LTPD: 10%

NO.	Item	Test Conditions	Test Hours/	Sample	Failure	Ac/Re
			Cycles	Sizes	Judgement	
					Criteria	
1	REFLOW Soldering	TEMP.∶260°C±5°C	6Mins	22pcs		0/1
		5secs			$I_L \leq L \times 0.8$	
2	Temperature Cycle	$H:+100^{\circ}C$ 15mins	50Cycles	22pcs		0/1
		5mins			L: Lower	
		$L:-40^{\circ}C$ 15mins			Specification	
3	Thermal Shock	H :+100°C \blacktriangle 5mins	50Cycles	22pcs	Limit	0/1
		✓ 10secs				
		$L:-10^{\circ}C$ 5mins				
4	High Temperature	TEMP. ∶ +100°C	1000hrs	22pcs		0/1
	Storage					
5	Low Temperature	TEMP . ∶ -40°C	1000hrs	22pcs		0/1
	Storage					
6	DC Operating Life	V _R =5V	1000hrs	22pcs		0/1
7	High Temperature/	85°C / 85% R.H	1000hrs	22pcs		0/1
	High Humidity					



Packing Quantity Specification

 $1.1000 Pcs/1 Volume \ , \ 1 Volume/1 Bag$

2.10Boxes/1Carton

Label Form Specification



CPN: Customer's Production Number P/N : Production Number QTY: Packing Quantity CAT: Ranks HUE: Peak Wavelength REF: Reference LOT No: Lot Number MADE IN TAIWAN: Production Place

Notes

- 1. Above specification may be changed without notice. EVERLIGHT will reserve authority on material change for above specification.
- 2. When using this product, please observe the absolute maximum ratings and the instructions for using outlined in these specification sheets. EVERLIGHT assumes no responsibility for any damage resulting from use of the product which does not comply with the absolute maximum ratings and the instructions included in these specification sheets.
- 3. These specification sheets include materials protected under copyright of EVERLIGHT corporation. Please don't reproduce or cause anyone to reproduce them without EVERLIGHT's consent.

EVERLIGHT ELECTRONICS CO., LTD.	Tel: 886-2-2267-2000, 2267-9936
Office: No 25, Lane 76, Sec 3, Chung Yang Rd,	Fax: 886-2267-6244, 2267-6189, 2267-6306
Tucheng, Taipei 236, Taiwan, R.O.C	http://www.everlight.com

http://www.everlight.com Prepared date : 07-20-2005